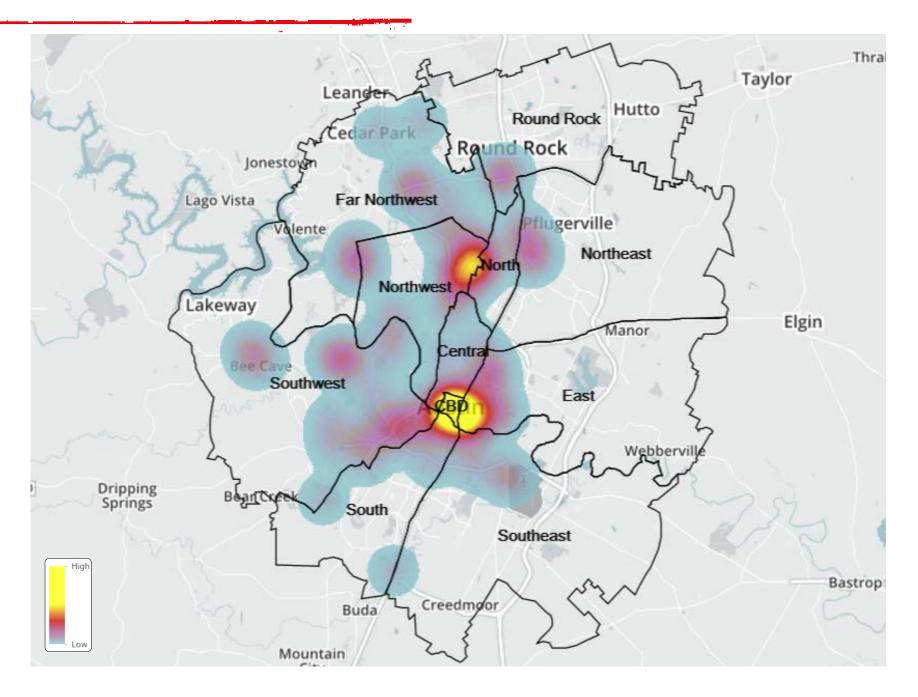


# Construction Summary

#### Q3 2017

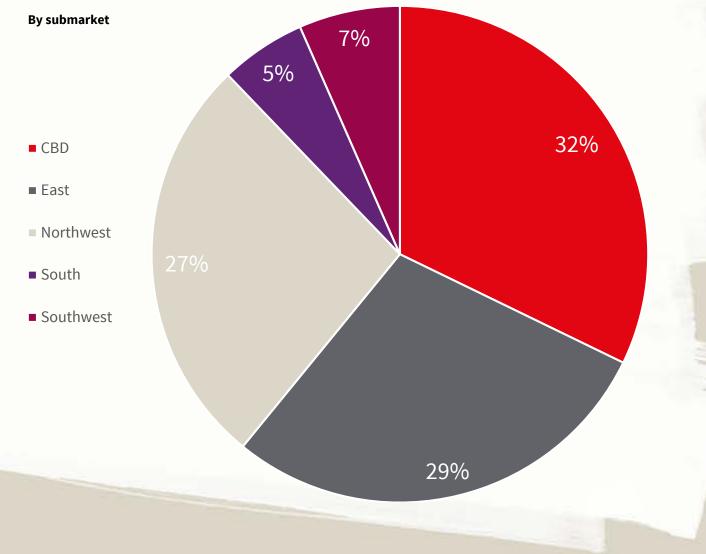
Austin Office Construction

### Development pipeline heat map



### Summary

#### Under construction in Austin



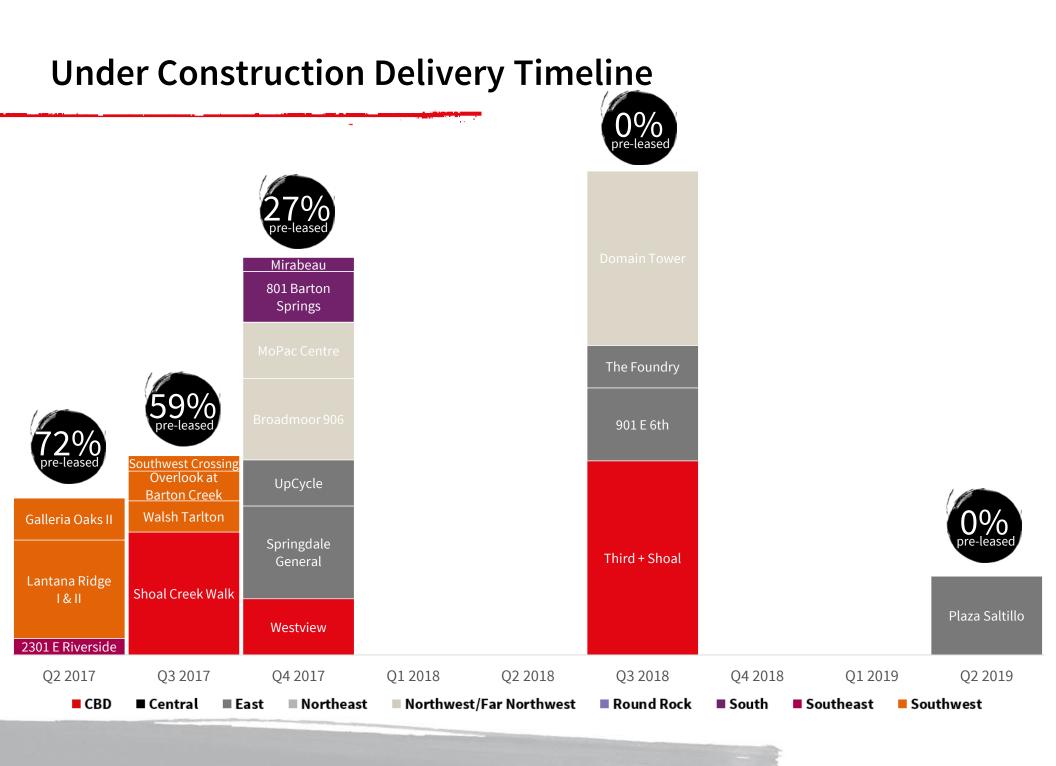
....

2,060,664

square feet of office under construction in Austin

19.3% currently preleased





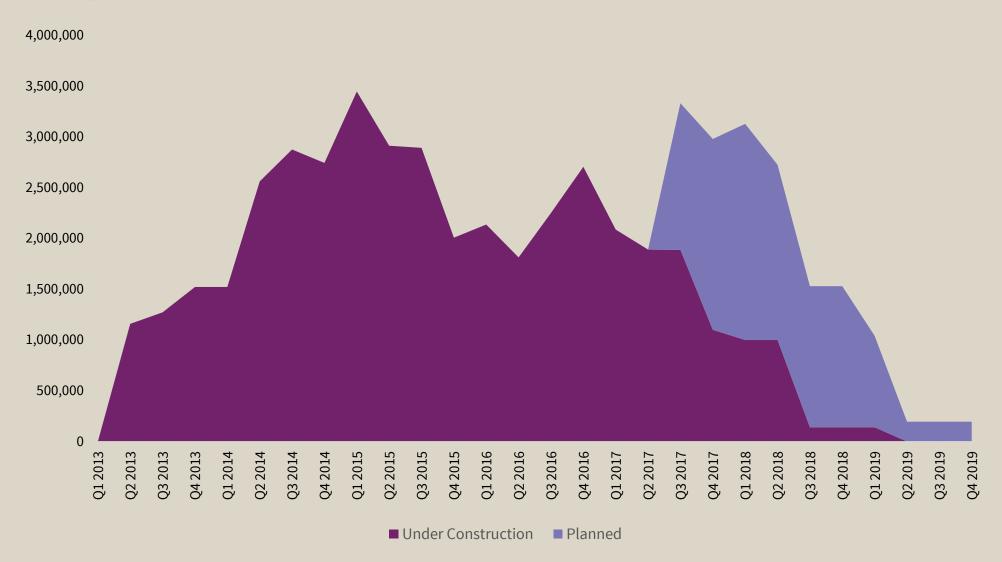
## **Under Construction**

....

| Submarket | Property Name                |           | Available<br>Space (s.f.) | Leased % | Estimated Delivery | Major Prelease Tenant Commitments                                       |
|-----------|------------------------------|-----------|---------------------------|----------|--------------------|---|
| CBD       | Shoal Creek Walk             | 218,432   | 21,218                    | 90.3%    | Q3 2017            | Cirrus Logic (85,000 SF)<br>Vida Capital (21,000 SF)                    |
| CBD       | Westview                     | 100,000   | 100,000                   | 0.0%     | Q4 2017            | TBD   |
| CBD       | Third + Shoal                | 345,000   | 345,000                   | 0.0%     | Q3 2018            | TBD   |
| East      | Springdale General           | 165,000   | 79,200                    | 52.0%    | Q4 2017            | The Center for Social Innovation (60,000 SF)<br>Caffe Medici (5,000 SF) |
| East      | UpCycle                      | 81,711    | 81,711                    | 0.0%     | Q4 2017            | TBD   |
| East      | 901 E 6th                    | 129,444   | 129,444                   | 0.0%     | Q3 2018            | TBD   |
| East      | The Foundry                  | 75,369    | 75,369                    | 0.0%     | Q3 2018            | TBD   |
| East      | Plaza Saltillo               | 140,000   | 140,000                   | 0.0%     | Q2 2019            | TBD   |
| Northwest | Mopac Centre                 | 100,000   | 90,000                    | 10.0%    | Q4 2017            | Austin Capital Bank (10,000 SF)   |
| Northwest | Broadmoor 906                | 144,818   | 62,818                    | 56.6%    | Q4 2017            | New York Life (27,000 SF)<br>IBM (55,000 SF)                            |
| Northwest | Domain Tower                 | 310,000   | 310,000                   | 0.0%     | Q3 2018            | TBD   |
| South     | 801 Barton Springs           | 90,500    | 90,500                    | 0.0%     | Q4 2017            | TBD   |
| South     | Mirabeau                     | 24,600    | 12,300                    | 50.0%    | Q4 2017            | GSC Architects (10,908 SF)  |
| Southwest | Walsh Tarlton                | 55,500    | 55,500                    | 0.0%     | Q3 2017            | TBD   |
| Southwest | Southwest Crossing           | 27,199    | 16,654                    | 38.8%    | Q3 2017            | D2000 (3,300 SF)  |
| Southwest | The Overlook at Barton Creek | 53,091    | 53,091                    | 0.0%     | Q3 2017            | TBD   |
|           | CBD                          | 663,432   | 466,218                   | 29.7%    |                    |   |
|           | East                         | 591,524   | 290,355                   | 14.5%    |                    |   |
|           | Northwest                    | 554,818   | 462,818                   | 16.6%    |                    |   |
|           | South                        | 115,100   | 102,800                   | 10.7%    |                    |   |
|           | Southwest                    | 135,790   | 125,245                   | 7.8%     |                    |   |
|           | Austin                       | 2,060,664 | 1,662,805                 | 19.3%    |                    |   |

### **Historical & Future**

#### Total square footage under construction in Austin



\*Planned square feet under construction is an estimate and only includes projects with projected ground breaking/delivery dates